

UCI JERSEYS VISUAL GUIDELINES MANUFACTURER SPECIFICATIONS & MODEL VARIATIONS

VERSION 2 JANUARY 2022



IMPORTANT NOTE

NATIONAL CHAMPION JERSEY

PREAMBLE

Use of this document

This document serves as a reference for the design and production of UCI National Champion jerseys/skinsuits. The proportions and dimensions indicated are in accordance with the UCI Regulations and must therefore be respected. Pre-production approval

Each national federation must have its national champion jersey design registered by the UCI, for each discipline, at least 21 days before the national championships of the discipline in question.

Before production, the national champion jersey design (colours, flag, drawing) reproduced by the titled rider must be approved by the concerned national federation and must respect the latter's dispositions.



UCI and Jersey colours

These colours are default colours used for the UCI Champion Jerseys: all 5 UCI Rainbow colors.

UCI Blue



RGB 0 120 200

CMYK 100 32 0 0

PANTONE® 3005

RAL 5017

PANTONE® COTTON 18-4440 TCX

UCI Red

RGB

200 20 60


CMYK 20 100 75 0

PANTONE® 186

RAL 3020

PANTONE® COTTON 18-1763 TCX

UCI Black



RGB 0 0 0

CMYK 20 0 0 100

PANTONE® Black 6

RAL 9011

PANTONE® COTTON 19-4007 TCX

UCI Yellow



RGB 250 225 0

CMYK 0 10 100 0

PANTONE® 114

RAL 1018

PANTONE® COTTON 12-0752 TCX

UCI Green



RGB 50 180 50

CMYK 73 0 100 0

PANTONE® 361

RAL 6018

PANTONE® COTTON 16-6340 TCX

5

Jersey

Manufacturer Logo Zone

The **Manufacturer Logo Zone** may appear once only on the jersey and once on each leg of the shorts, as shown in the **blue area** on all the previews.

max.30 cm² Size:

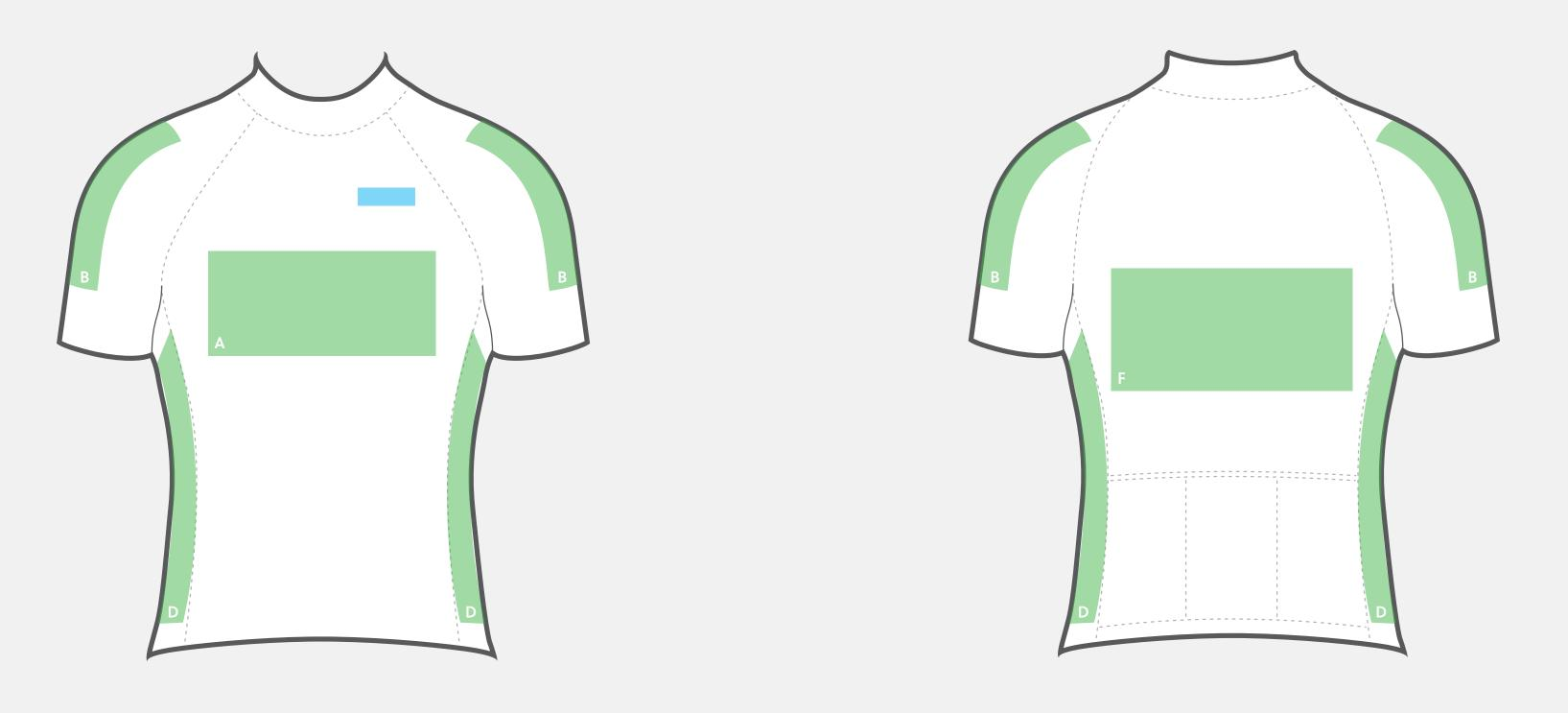
Rider's/Team's Sponsors Logo Zones

The **Sponsors Logo Zones** are situated in different areas of the Jersey/Suit, as indicated in the green areas on all the previews.

Area A:	max. 20cm high
Area B:	max. 9 cm high strips
Area C:	max. 80 cm ²
Area D:	max. 9 cm high strips
Area F:	max. 20cm high

Safety distance

Each zone must be at a distance of **at least 30mm** from any other zone as well as from all edges of the jersey.



FRONT





Jersey long sleeves

Manufacturer Logo Zone

The **Manufacturer Logo Zone** may appear once only on the jersey and once on each leg of the shorts, as shown in the **blue area** on all the previews.

Size: max.30 cm²

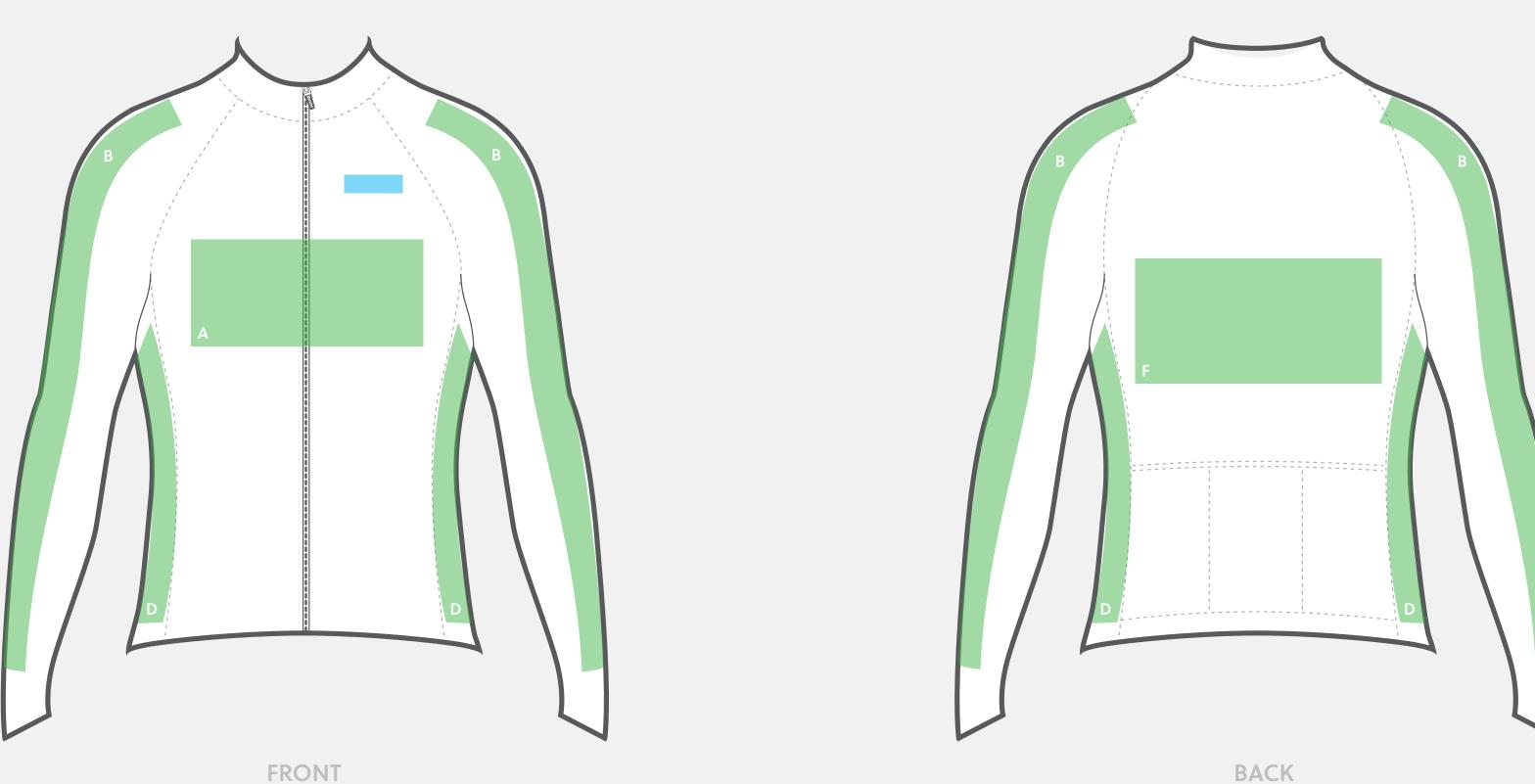
Rider's/Team's Sponsors Logo Zones

The **Sponsors Logo Zones** are situated in different areas of the Jersey/Suit, as indicated in the **green areas** on all the previews.

Area A:	max. 20cm high
Area B:	max. 9 cm high strips
Area C:	max. 80 cm ²
Area D:	max. 9 cm high strips
Area F:	max. 20cm high

Safety distance

Each zone must be at a distance of **at least 30mm** from any other zone as well as from all edges of the jersey.



FRONT





Skinsuit

Manufacturer Logo Zone

The **Manufacturer Logo Zone** may appear once only on the jersey and once on each leg of the shorts, as shown in the **blue area** on all the previews.

Size: max.30 cm²

Rider's/Team's Sponsors Logo Zones

The **Sponsors Logo Zones** are situated in different areas of the Jersey/Suit, as indicated in the **green areas** on all the previews.

Area A:	max. 20cm high
Area B:	max. 9 cm high strips
Area C:	max. 80 cm²
Area D:	max. 9 cm high strips
Area F:	max. 20cm high
Area G:	max. 10cm high
Area H:	max. 9 cm high strips

Safety distance

Each zone must be at a distance of **at least 30mm** from any other zone as well as from all edges of the jersey.



FRONT







Skinsuit long sleeves

Manufacturer Logo Zone

The **Manufacturer Logo Zone** may appear once only on the jersey and once on each leg of the shorts, as shown in the **blue area** on all the previews.

Size: max.30 cm²

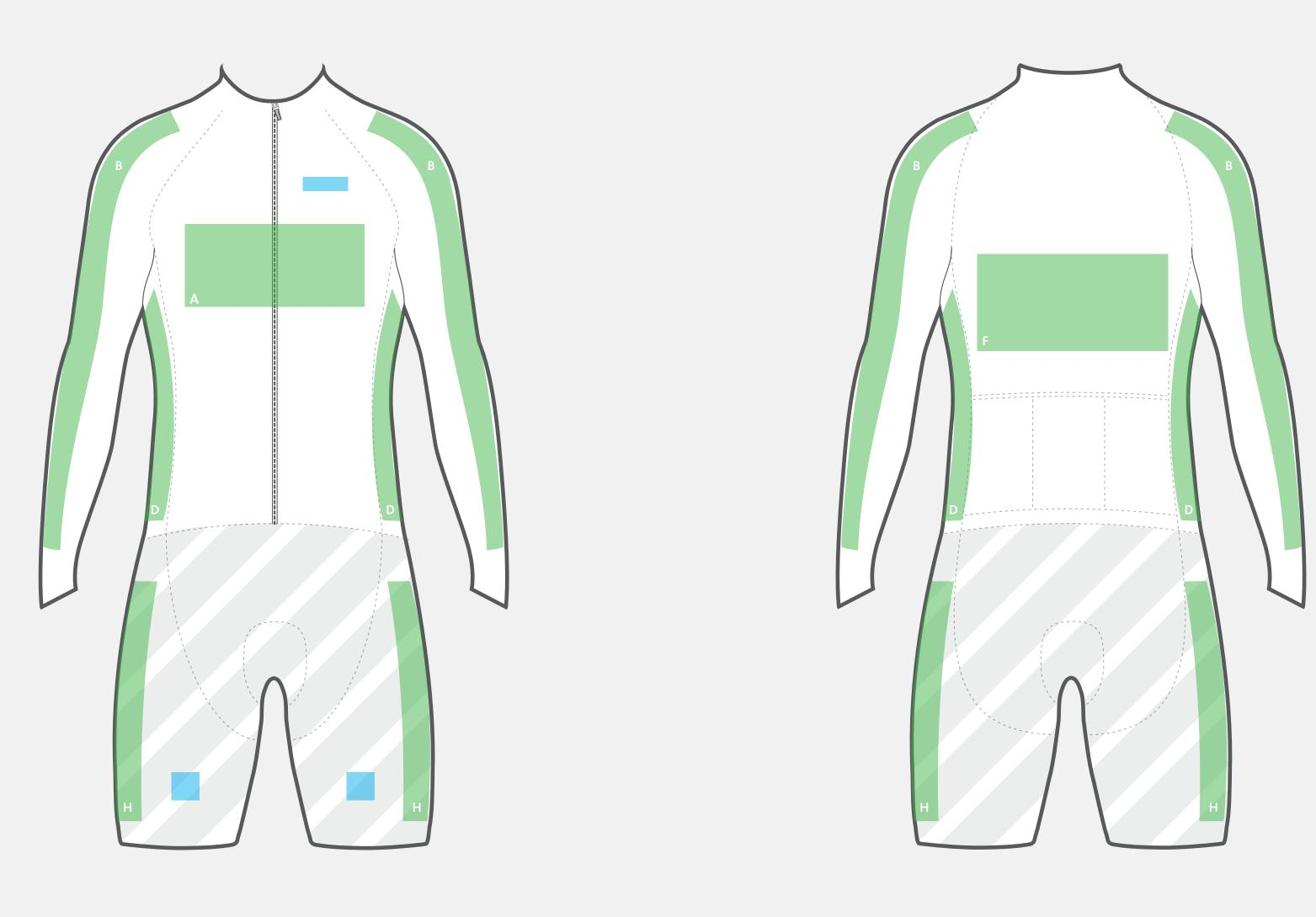
Rider's/Team's Sponsors Logo Zones

The **Sponsors Logo Zones** are situated in different areas of the Jersey/Suit, as indicated in the **green areas** on all the previews.

Area A:	max. 20cm high
Area B:	max. 9 cm high strips
Area C:	max. 80 cm²
Area D:	max. 9 cm high strips
Area F:	max. 20cm high
Area G:	max. 10cm high
Area H:	max. 9 cm high strips

Safety distance

Each zone must be at a distance of **at** least 30mm from any other zone as well as from all edges of the jersey.



FRONT

BACK



Shorts

Manufacturer Logo Zone

The **Manufacturer Logo Zone** may appear once only on the jersey and once on each leg of the shorts, as shown in the **blue area** on all the previews.

Size: max.30 cm²

Rider's/Team's Sponsors Logo Zones

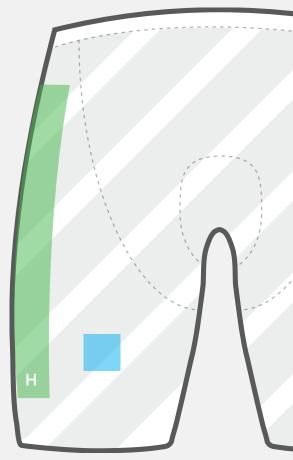
The **Sponsors Logo Zones** are situated in different areas of the shortt, as indicated in the green areas on all the previews.

Area G: max. 10cm high

Area H: max. 9 cm high strips

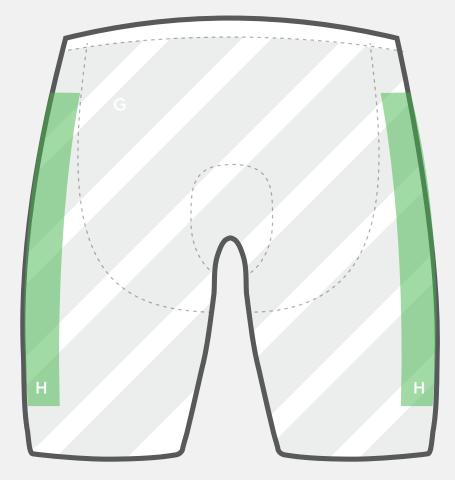
Safety distance

Each zone must be at a distance of **at** least 30mm from any other zone as well as from all edges of the jersey.



FRONT





BACK




Jersey Example of zone uses

Manufacturer Logo Zone

Santini

Rider's/Team's Sponsors Logo Zone

Area A:	Mitas
Area B:	ProGate
Area D:	SeaSucker
Area F:	Mitas





Jersey with National Flag Sleeve

Example of zone uses

Under the prior approval of the concerned National Federation and instead of wearing a traditional national champions jersey in the sense of the provision 1.3.068, the national champions in MTB DHI, MTB 4X, MTB Enduro and BMX have the possibility to wear a distinct national champion jersey with the left arm sleeve representing the flag of the rider's country.

No advertising is authorized on that left arm sleeve of the national champion jersey. Apart from the left arm sleeve and without prejudice to the provisions 1.3.026 to 1.3.044, the remaining spaces (e.g. front, back and right arm sleeve) are let at the disposal of the rider's/team's for their usual sponsors.



